

Forage Market in the Southern US

Presented By: Alexander Christensen

President - Southeast Hay Distributors, Inc.

West Palm Beach, Florida USA

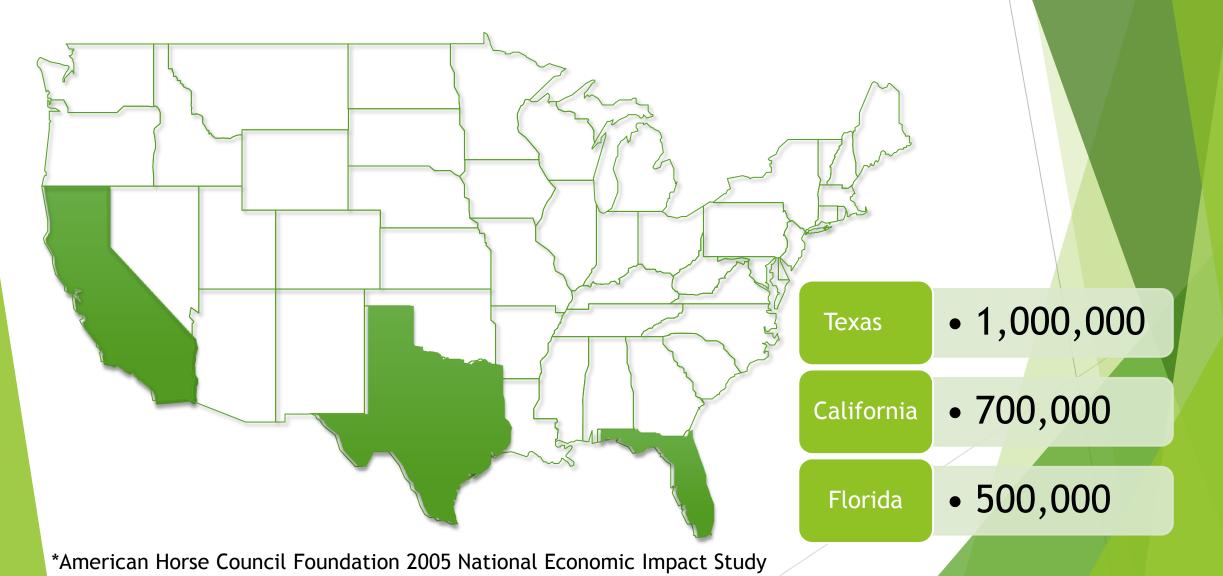
## Primary Consumers of Forage in Southern US



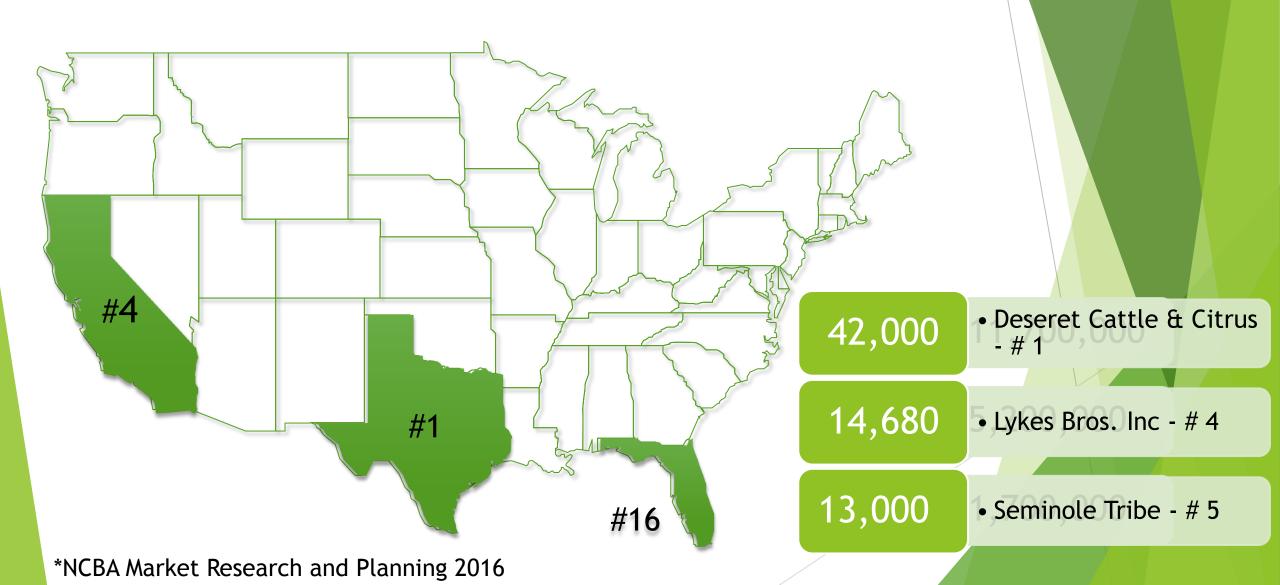


- Horses
- Cattle
- Goats
- ► Small Animal Pets

## Top Three States By Population (Horse)



## Cattle / Calf Population



### Overview of Florida Horse Industry

- ▶ \$6.5 billion per year economic impact on the gross domestic product, when including spending by industry suppliers and employees.
- Industry produces goods and services valued at \$2.2 billion annually.







Polo



Show



Ranching.
\*Photo Cred: http://oldageisnotforsissiesblog.com

#### **Crop Production in Florida**



- 9.5 Million Acres of commercial farm land in use
- #2 US production state in value of vegetable production
- #1 US production state in value of oranges, tomatoes, watermelons, grapefruit, fresh market snap beans, fresh market cucumbers, and squash
- ▶ #2 in greenhouse products, strawberries, bell peppers, sweet corn, spring potatoes, peanuts, tangerines, and avocados
- Estimated value of hay production: \$133 million

#### Pasture & Hay Production in Florida

#### Pasture grass

- Bahia grass:
- ► Good, general use pasture grass that can accommodate heavier grazing than other grasses
- Produces more forage in summer than winter
- Nutritive value lowest during summer months

<u>Baled forage</u> - Improved Hybrid Bermudagrass: Coastal, Tifton-44, Jiggs, and Tifton 85

- Performs well when hay is harvested every four to five weeks
- Responds quickly to fertilization
- Struggles in areas with poor drainage / high water saturation

## About the Horse Industry & Ownership Stats.

#### **Equine Facts**

- ► Horses will consume about 1.5-2.5% of their body weight in dry forage per day
- Average 1000LB horse requires 15-15LB per day.
- Hind gut digesters Poor quality, mature, high fiber, cellulosic materials will not digest easily.
- ▶ US Horse Industry has a direct \$39b per year impact on the US Economy
- ▶ US Horse Industry supports and equivalent of 1.4 mil full-time jobs

#### **US Equestrian Membership Statistics\***

- Average Age: 38 Years Old
- Household income: Membership \$134,500 (2002) Compared to US median \$51,759 (2014 US Census Bureau)
- Average Net Worth: 955,400 (US)

\*US Economic Impact of the Horse Industry in the United States

## Driving Force Behind Quality Forage Demand

- Average sales price at Feed Stores in South Florida: \$500-800/ US Short Ton CONSUMERS DEMAND QUALITY FOR THE PRICE!
- ► Whole food movement = Heightened awareness of nutritional requirements
- Performance horses require absolute best source of nutrition

#### **ENVIRONMENT**

- Drought during summer
- Little to no pasture for grazing in higher population areas: Majority of horse farms that purchase hay that is produced from out of state have generally have a massive deficit of pasture land and require an outside source of forage.
- Where pasture is present, many farms fail to remain active in pasture improvement.
- Overstocking: Most fail to factor in the stocking rate of pastures or the amount of land required for a horse to graze.
- During Florida summers, one horse should have a minimum of 1.5 acres to graze on if rotation grazing between more than one pasture is not an option. During winter months, an outside hay source is required.





#### Forage In Demand

- Forage by consumer:
  - Show horses
    - ▶ 1<sup>st</sup> and 2<sup>nd</sup> Timothy
    - ► 1st Cut timothy/alfalfa (heavier timothy)
  - Polo horses
    - ► Orchardgrass/alfalfa 1st cut
    - ► Timothy/alfalfa 2<sup>nd</sup> cut
    - ► Alfalfa
  - Race horses
    - ▶ 1<sup>st</sup> cut Timothy
    - ► Alfalfa
  - Recreational
    - ► Coastal Bermudagrass
    - ► Timothy/alfalfa mixes

### Bale Format & Packaging



Two Tie



Three Tie



Compressed (small bale)



Bundled



Palletized / Shrinkwrapped

# **Transportation**

- Intermodal
- Van / Refrigerated trailer (Over the Road)
- Train car service

## Distribution

Producer > Consumer


• Producer > Feed store > Consumer

Producer > Wholesaler/distributor > Feed Store > Consumer

Producer > Broker > Consumer

Producer > Broker > Feed Store > Consumer

Producer > Broker > Wholesale/distributor > Feed Store > ...



#### Trade With Confidence

#### GOVERNMENT + PRIVATE SECTOR INSURANCE

- Export Development Canada
- EXIM (USA)
- ▶ COFACE
- Euler Hermes

#### **BENEFITS**

- Account Underwriting Included with policy
- ▶ 90% or greater coverage on A/R receivables
- Government backed policies are generally pay-as-yougo with no annual premium